

STYLE A - 1,326 SQ.FT.



STYLE B - 1,355 SQ.FT.



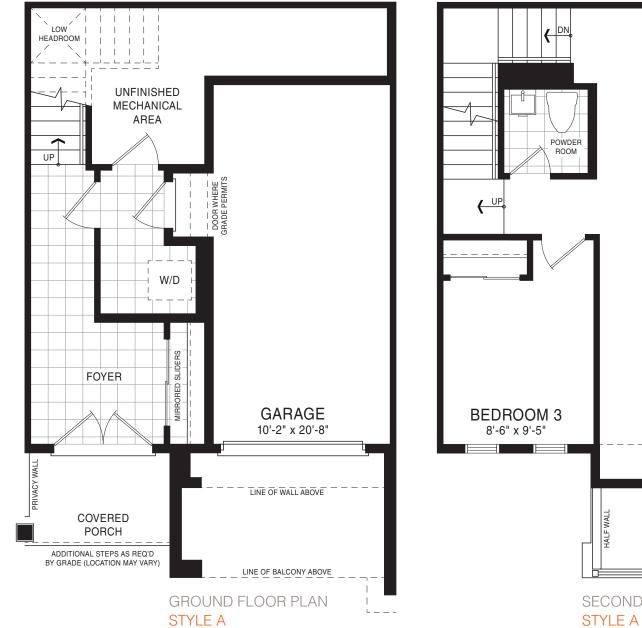
STYLE C - 1,355 SQ.FT.

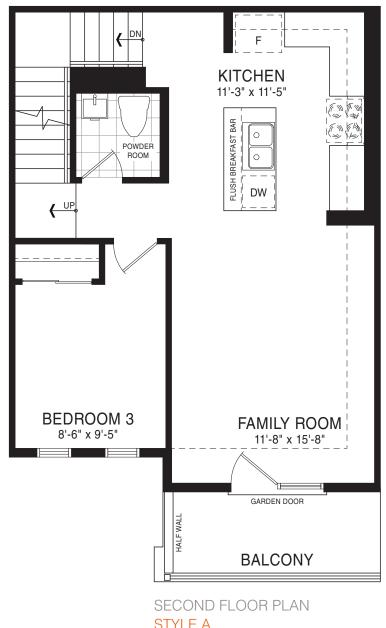


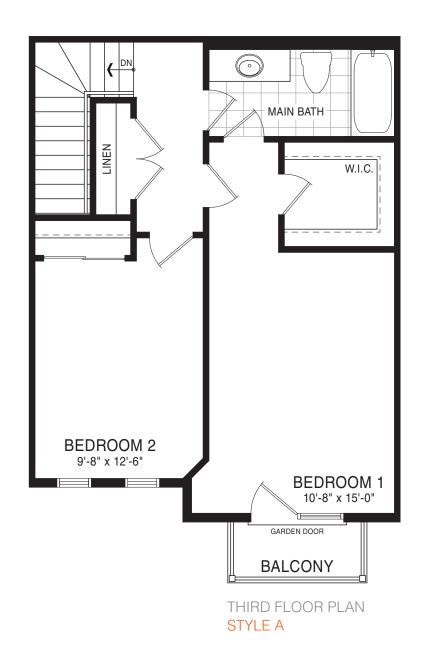
STYLE A1 - 1,326 SQ.FT. STYLE B2 - 1,355 SQ.FT.

STYLE A2 - 1,326 SQ.FT. STYLE C1 - 1,355 SQ.FT.

STYLE B1 - 1,355 SQ.FT. STYLE C2 - 1,355 SQ.FT.











STYLE A - 1,235 SQ.FT.

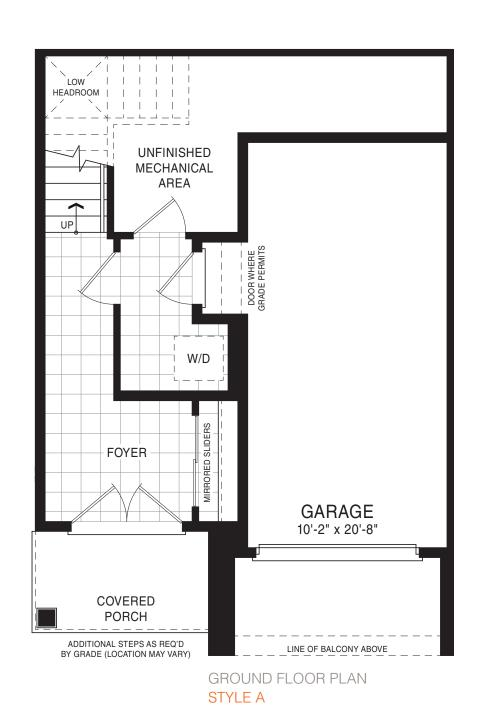


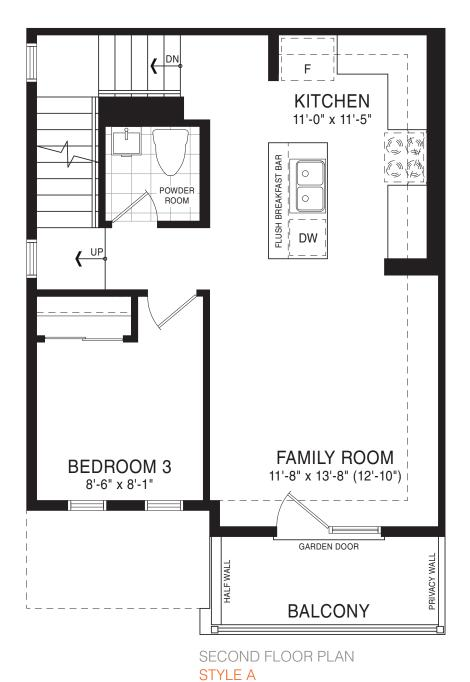
STYLE B - 1,287 SQ.FT.



STYLE C - 1,287 SQ.FT.

STYLE C - 1,287 SQ.FT.





BEDROOM 2
9'-6" x 11'-2"

BEDROOM 1
10'-8" x 14'-2"

THIRD FLOOR PLAN STYLE A

BALCONY





STYLE A - 1,476 to 1,500 SQ.FT.



STYLE B - 1,547 to 1,559 SQ.FT.



STYLE C - 1,534 to 1,559 SQ.FT.

SYDNEY 26' VILLAGE TOWN

STYLE A1 - 1,500 SQ.FT. STYLE A2 - 1,476 SQ.FT. STYLE A3 - 1,476 SQ.FT.

STYLE B1 - 1,547 SQ.FT.

STYLE C1 - 1,559 SQ.FT. STYLE C2 - 1,534 SQ.FT. STYLE C3 - 1,534 SQ.FT.

STYLE B2 - 1,559 SQ.FT.

STORAGE AREA UP W/D UNFINISHED MECHANICAL AREA FLEX SPACE 9'-10" x 6'-0" GARAGE 10'-2" x 25'-1" FOYER LINE OF WALL ABOVE COVERED PORCH ADDITIONAL STEPS AS REQ'D

FAMILY ROOM
20'-4" x 10'-11" (11'-4")

BALCONY

BALCONY

GROUND FLOOR PLAN STYLE A

SECOND FLOOR PLAN STYLE A





THIRD FLOOR PLAN STYLE A



STYLE A - 1,644 to 1,668 SQ.FT.



STYLE B - 1,696 to 1,720 SQ.FT.



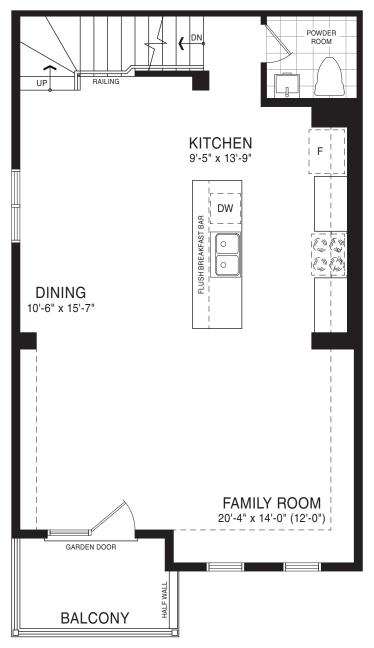
STYLE C - 1,706 to 1,730 SQ.FT.



PARIS 26' VILLAGE TOWN

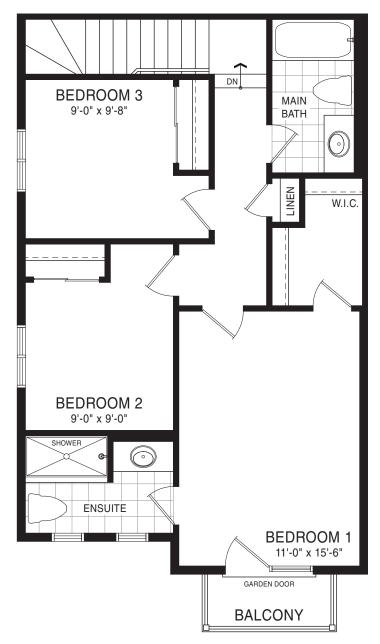
STYLE A1 - 1,668 SQ.FT. STYLE B2 - 1,696 SQ.FT. STYLE A2 - 1,644 SQ.FT. STYLE C1 - 1,730 SQ.FT. STYLE A3 - 1,644 SQ.FT. STYLE C2 - 1,706 SQ.FT. STYLE B1 - 1,720 SQ.FT. STYLE C3 - 1,706 SQ.FT.

STORAGE AREA UP W/D UNFINISHED MECHANICAL AREA FLEX SPACE 9'-10" x 8'-0" **GARAGE** 10'-2" x 25'-1" **FOYER** LINE OF WALL ABOVE COVERED PORCH ADDITIONAL STEPS AS REQ'D BY GRADE (LOCATION MAY VARY)



SECOND FLOOR PLAN STYLE A

GROUND FLOOR PLAN STYLE A





THIRD FLOOR PLAN STYLE A



STYLE A - 1,674 SQ.FT.

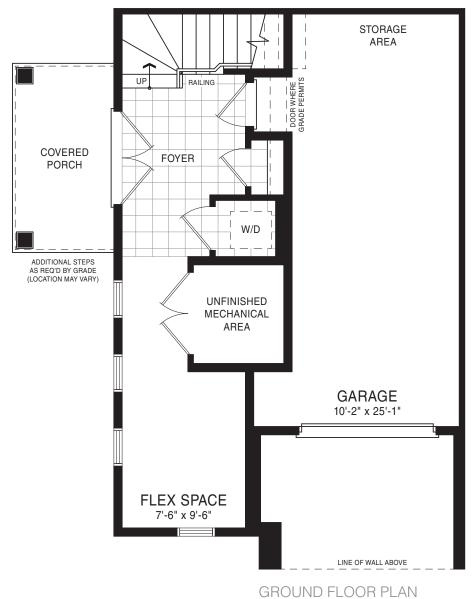


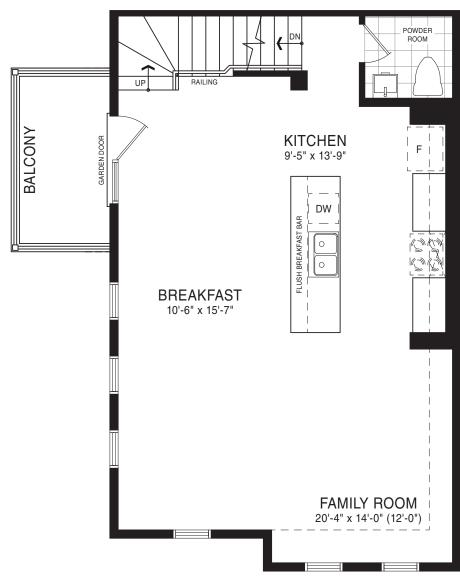
STYLE B - 1,764 SQ.FT.



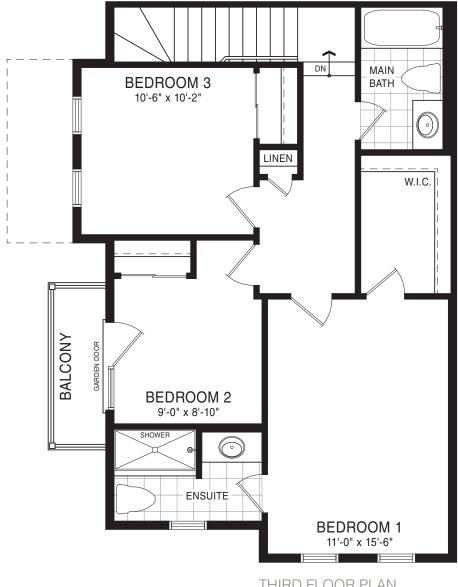
STYLE C - 1,741 SQ.FT.

STYLE C - 1,741 SQ.FT.





GROUND FLOOR PLAN
STYLE A
SECOND FLOOR PLAN
STYLE A



THIRD FLOOR PLAN STYLE A

